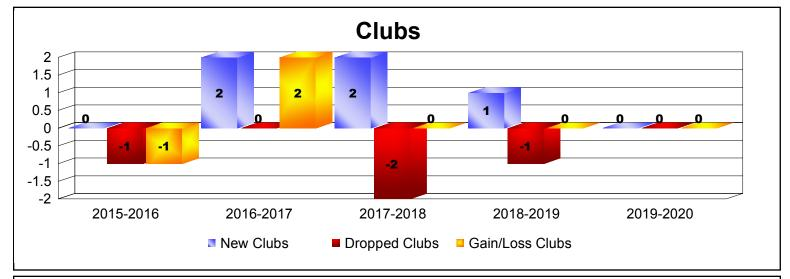
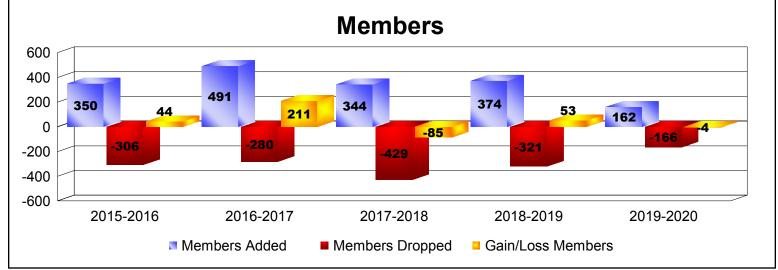
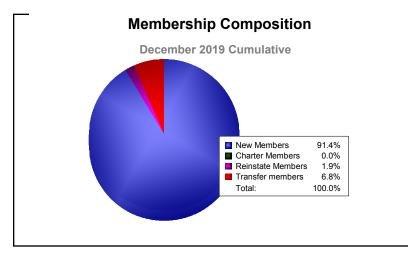
District 2 S5

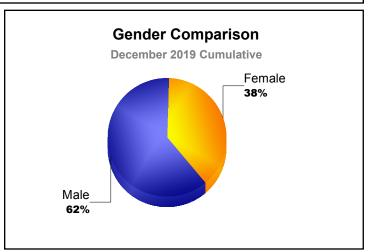
As of December 2019 Cumulative

Year	New Clubs	Dropped Clubs	Gain/ Loss Clubs	New Members	Charter Members	Reinstate Members	Transfer Members	Total Member Added	Total Members Dropped	Gain/ Loss Members
2015-2016	0	-1	-1	315	12	8	15	350	-306	44
2016-2017	2	0	2	422	50	9	10	491	-280	211
2017-2018	2	-2	0	280	48	4	12	344	-429	-85
2018-2019	1	-1	0	285	25	16	48	374	-321	53
2019-2020	0	0	0	148	0	3	11	162	-166	-4
Average	1	-1	0	290	27	8	19	344	-300	44









MBR0065 Page 1 of 1 1/6/2020 4:31:16AM